





A Quick Guide for selecting and ordering standard enclosed starters through B2B

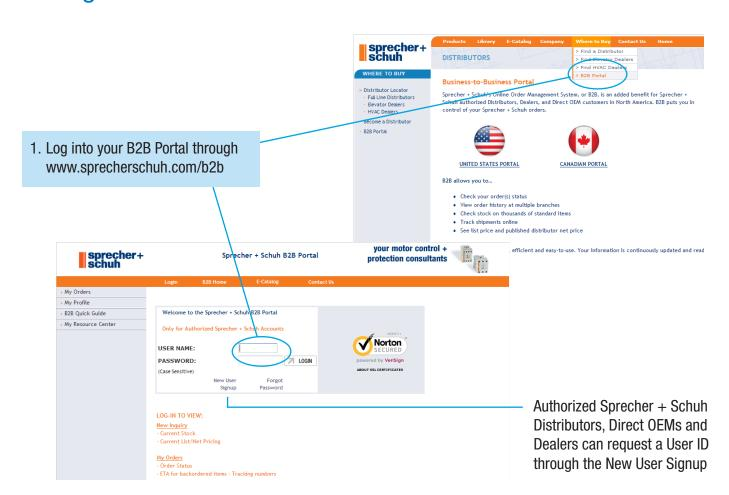


## B2B = What you need, when you need it

The Enclosed Starter Configurator App is designed to assist you in matching standard Sprecher + Schuh starters to your motor starter specifications. Using simplified screens and selection of common specifications and options, your application problem is solved in a snap.

By selecting common products, specifications, and factory modifications available from the catalog, your configured catalog number will be ready to build from standard components from our warehouse or yours. You can order your configuration, request special pricing for an existing NPA or one time job quote, or even create a Customer Quote in the field for your end customer, instantly, all in one place.

### Let's get STARTED

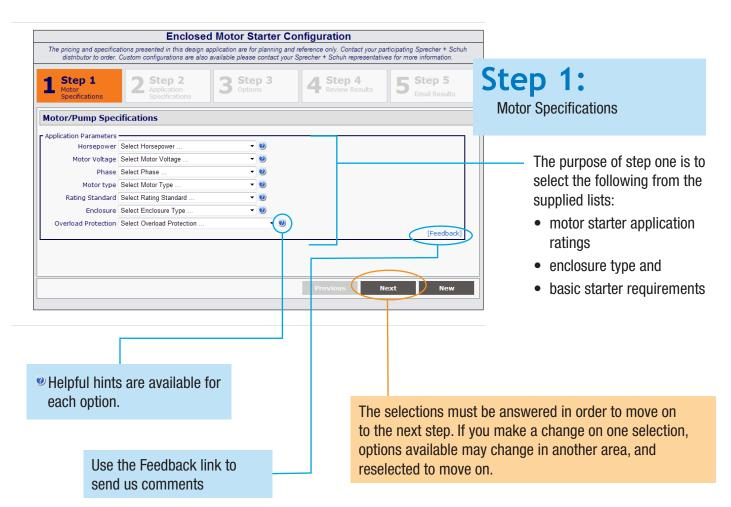


A Quick Guide for selecting and ordering standard enclosed starters through B2B



2. The Configurator link is available to all B2B users including Distributors, OEMs, Dealers, Sales Reps and Employees







A Quick Guide for selecting and ordering standard enclosed starters through B2B



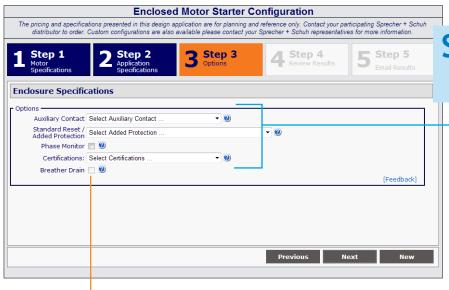
Enclosed Motor Starter Configuration			
The pricing and specifications presented in this design application are for distributor to order. Custom configurations are also available please		tive a few many information	Step 2:
1 Step 1	4 Step 4 Review Results	5 Step 5 Email Results	Application Specifications
Application Specifications			
Enclosure Details  Short Circuit Protection Select Short Circuit Protection	- 0)		Ocations the colortic
Cover Control Select Cover Control	<b>-</b> 0		Continues the selection
	• •		circuit and control opti
	• 0		·
		[Feedback]	<ul> <li>Is it a combination s</li> </ul>
			Does it require a transformer?
			<ul> <li>Are there any cover options, such as Sta</li> </ul>
	Previous	Next New	Returning to the prev

The selection choices under each option change based on products available in a standard Sprecher + Schuh starter as selected from the catalog. To facilitate the most readily available starter, uncommon options will not be available for selection.

 Continues the selection for short circuit and control options

- Is it a combination starter?
- Does it require a transformer?
- Are there any cover control options, such as Start-Stop?

Returning to the previous step to make changes may cause some options to need reselecting



 All panels built by Sprecher + Schuh are UL compliant, but UL508A labeling is available for specific applications at an additional fee.

 The Breather Drain option and ATEX certification are enclosure specific, and only available when an Explosion-Proof enclosure is specified.

Step 3:

**Additional Options** 

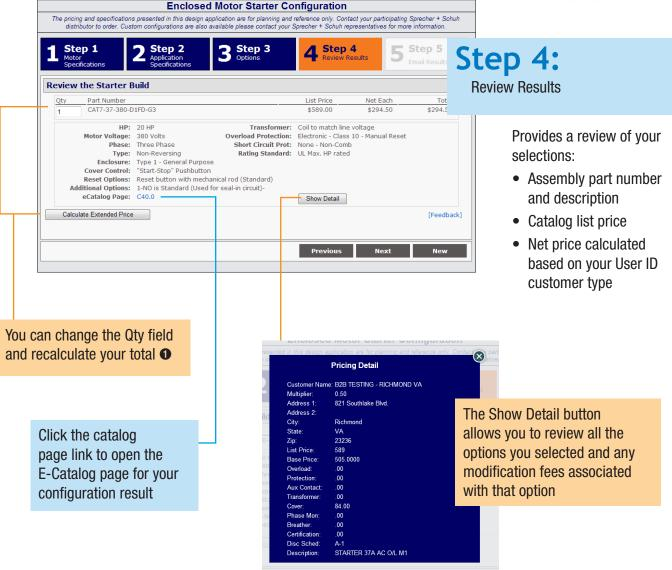
Step three provides options to select additional requirements

- Do you need extra auxiliary contacts?
- Are any advanced reset options required?
- Assembly certifications



A Quick Guide for selecting and ordering standard enclosed starters through B2B









A Quick Guide for selecting and ordering standard enclosed starters through B2B



## Step 5:

**Email Results** 

Provides all information for the type of request you need:

- Order Request
- · Special Pricing
- Customer Quote

Default address. email and contact information is supplied from your **B2B User Profile** 

You must accept the Term & Conditions to submit your request.

Order Product / Send for Quote

Address\*: 821 Southlake Blvd.

City/State/Zip\*: Richmond

Company\*: B2B TESTING - RICHMOND VA

Ship To Address 🔲 (Check if different than Bill To Address) Company\*: B2B TESTING - RICHMOND V Address\*: 821 Southlake Blvd.

have read and agree with the Terms and Conditions

The three request types have different information to provide

5 Step 5



**Enclosed Motor Starter Configuration** ng and specifications presented in this design application are for planning and reference only. Contact your participating Sprecher + Schuh distributor to order. Custom configurations are also available please contact your Sprecher + Schuh representatives for more information.

4 Step 4

Phone\*: 281-442-9000

[Feedback]

Email\*: marketing@sprecherschuh.com

Special Pricing

3 Step 3

A Quick Guide for selecting and ordering standard enclosed starters through B2B

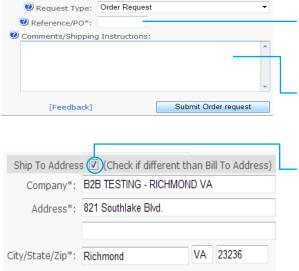


## Step 5:

**Email Results: Order Request** 

Order requests are sent directly to our customer service department email addresses. US orders go to Richmond, and Canada orders go to Markham.

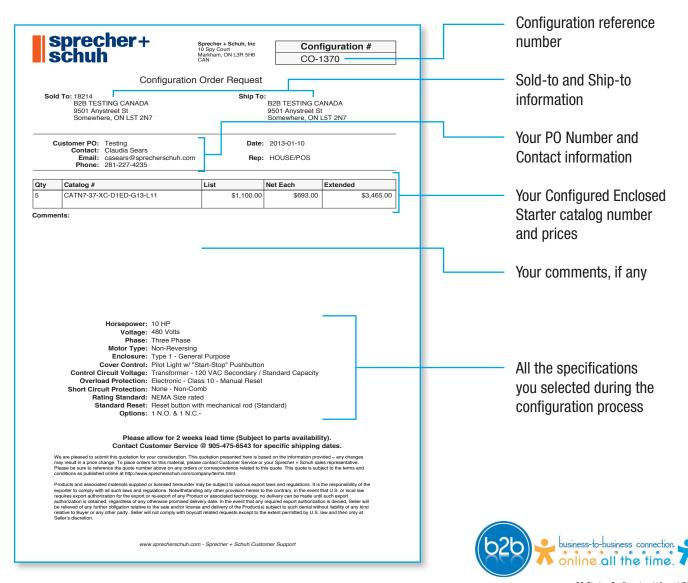
A confirmation email will be sent to you and we will contact you with any questions about your Configuration Order Request.



A Reference/PO number is required

Additional shipping instructions or comments can be included

Verify the default ship-to address is where you want us to deliver your Configured Starter. Click the box to change it.



A Quick Guide for selecting and ordering standard enclosed starters through B2B

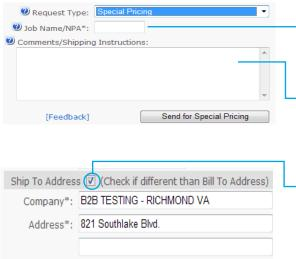


Step 5:

**Email Results: Special Pricing** 

Special Pricing requests are sent directly to the Contract Pricing department email address.

Requests for special pricing are handled the same way as requesting an addition to your contracts on the My NPAs screen.



23236

An NPA number or a Job Name reference is required.

Include any additional information or specifications such as a target price and/or competition.

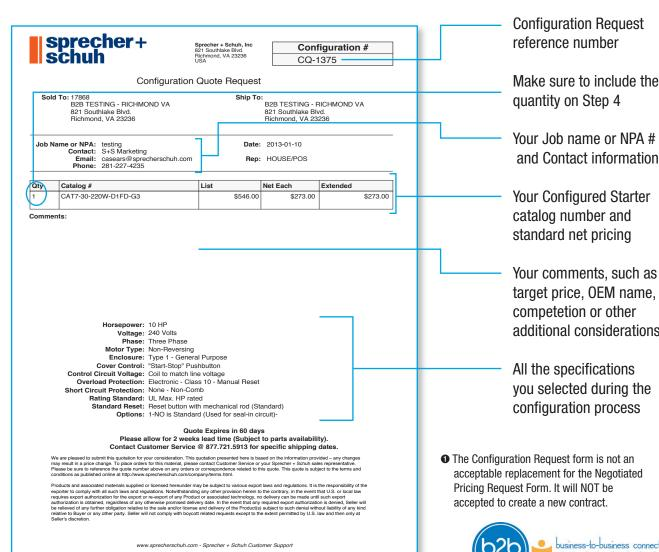
Verify the default ship to address is correct. Click the box to change it (such as to the OEM the contract is for) **①** 

Make sure to include the

and Contact information

target price, OEM name, additional considerations





City/State/Zip\*: Richmond

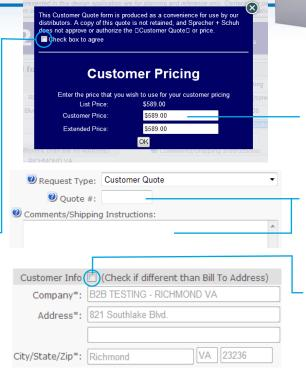
A Quick Guide for selecting and ordering standard enclosed starters through B2B

# Step 5:

**Email Results: Customer Quote** 

The Customer Quote form is provided as a convenient tool for our customers to use to send a quote to your end customer.

A copy of the configuration is not retained, and Sprecher + Schuh does not approve or authorize the "Customer Quote" or price.



When you select Customer Quote you can enter your own Net price. This is the price you want YOUR customer to pay YOU.

1

Enter your own reference number and comments for your customer

Change the address to who the Quote is for (Your Customer)

Configuration reference number

Your Company and Your Customer information (Who the quote is for)

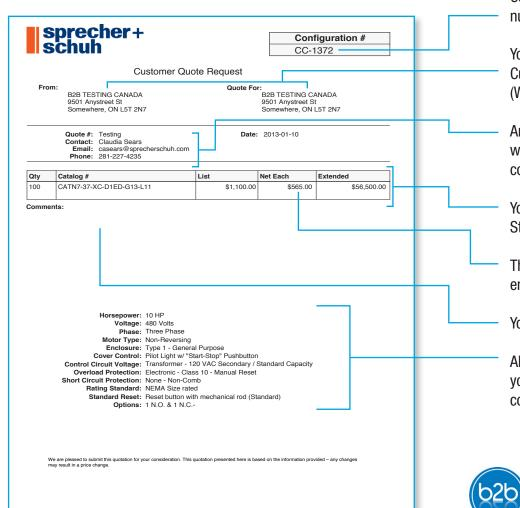
Any internal Quote # you wish to reference and your contact information

Your Configured Enclosed Starter catalog number

The Customer Pricing you entered for your quote

Your comments, if any

All the specifications you selected during the configuration process



A Quick Guide for selecting and ordering standard enclosed starters through B2B



### Frequently Asked Questions

- Why is the specification I want not available in the choices?
   The Configurator is designed to address the most common and readily available products
   Sprecher + Schuh builds every day. You can include special needs in the comments section or use the Feedback link to send us suggestions for future additions.
- The address from my User Profile is incorrect. How do I change it?
   If the default ship to address is incorrect, you can change it by checking the box. To make a permanent change contact us by using the Feedback button or the forms on the B2B portal.
- How do I send a copy of the quote to my customer?
   All Configuration forms are sent to the email address on the User Profile. You can change this address or forward a copy to your customer from your own email system. (Note changing the email address in the configurator will not change your user profile email and you will not receive a copy of the form)
- Why can't I get a new negotiated price request through the configurator?
  The NPR form is designed for manufacturing sales representatives and provides additional information not available through the configurator. The configurator should only be used to add new items to an existing contract or to request a one-time quote.
- How do I request additional choices be added to the configurator?
   Please use the Feedback link to send us information about additional selection and specifications you would like to see added to the menu.
- I receive an error message when I try to choose certain items. Why?
   Connection speeds may vary and a time out may occur. Try moving back to the previous step or start your configuration over again. Use the Feedback link to let us know about the error if it persists.

Please use the Feedback link, contact Customer Service, or call your local Sales Representative with any additional questions or comments about the configurator.

